

Elmasonic X-tra line precision

Ultrasonic cleaning before coating

Modular system for the industrial ultrasonic fine cleaning of optical lenses, precision optics and glass substrates

Plug & Clean



Elmasonic X-tra line precision offers specific advantages




Round tank corners



Various cleaning programs



Hot air dryer WLT with filter



IR dryer



Bath care system



IPC control with operating screen

The fine cleaning of optical products before the further processing of surfaces, such as coating, requires an optimized ultrasonic cleaning process which is economical and environment-friendly at the same time.

The basis of this cleaning process is the modular arrangement with Elmasonic X-tra line precision.

Ultrasonic cleaning units are equipped with multi-frequency technology, round tank corners and electro-polished surfaces. They can be operated either by hand via operating panel with LCD display, or by external control via IPC.

For the drying of the cleaned items the cleaning system can be equipped with a Lift-Out device for pre-cleaning, a hot air dryer with clean room filter or an infrared dryer.

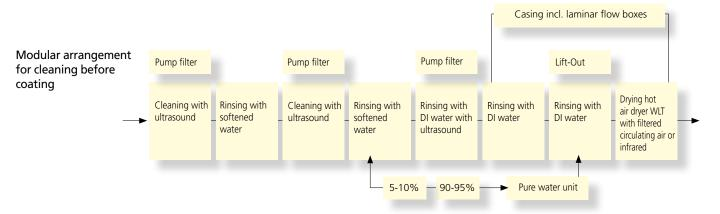
The Elmasonic X-tra line precision allows the individual arrangement and combination of various units and equipment for cleaning, rinsing and drying.

The flexible modular design allows an expansion or modification of the existing cleaning system to answer for changed requirements at any later time.

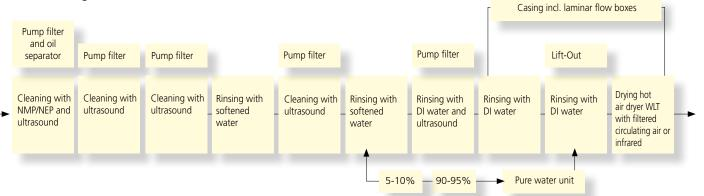
Cleaning before coating, or cleaning for both inspection and before coating. Depending on the throughput requirements the cleaning system can be operated by hand or automatically by adding a transport robot device.

- · modular design of units and equipment for fine cleaning
- available in two unit sizes for cleaning, rinsing and drying
- wide range of optional and peripheric equipment from the single unit up to the fully automatic cleaning line
- · high flexibility of design and process sequence
- adjustable to additional or changed cleaning requirements
- various cleaning programs can be determined and selected, in combination with transport robot and IPC control
- reproducible cleaning results due to uniform and repeatable processes
- operating screen with visualization for control and monitoring of process and transport system
- data logger can be integrated to the IPC control for quality assurance purposes
- machine availability according to SEMI 10 norm available as software package
- · low investment costs by standardized serial products
- short delivery time
- Plug & Clean

Modular arrangements for various cleaning tasks



Combined modular arrangement for cleaning for inspection purposes and before coating



The two modular arrangements described above are based on the Elmasonic X-tra line precision. The individual modular units can be rearranged and combined in different ways.



Technical data Elmasonic X-tra line precision

Units	X-tra 300 precision	X-tra 550 precision	X-tra 300 WLT	X-tra 550 WLT	X-tra 300 IR	X-tra 550 IR
Tank capacity up to overflow edge (I)	30	55	-	-	-	-
Service dimensions W/D/H (mm)	285/330/250	285/500/300	346/330/250	346/500/300	328/330/300	328/500/300
Unit dimensions W/D/H (mm)	497/522/568	497/691/568	497/825/750	497/1300/750	497/522/568	497/691/568
Feed duct (*)	R 1/2	R 1/2	-	-	-	-
Drain duct (*)	R 1	R 1	-	-	-	-
Basket dimensions W/D/H	248/258/164	244/424/205	-	-	-	-
Connecting voltage (V)	230	3 × 400 / 3 × 208	3 × 400 / 3 × 208	3 × 400 / 3 × 208	3 × 400 / 3 × 208	3 × 400 / 3 × 208
Connecting power (KW)	2.3	4	5	8	3.2	7
Frequency (Hz)	50/60	50/60	50/60	50/60	50/60	50/60
Ultrasonic frequencies (kHz)	25/45 – 35/130	25/45 –35/130	-	-	-	-
Ultrasonic permanent power (eff.) (W)	600	1000	-	-	-	-
Ultrasonic peak power (W)	1200	4000	-	-	-	-
Degas	activatable	activatable	-	-	-	-
Sweep	activatable	activatable	-	-	-	-
Pulse	activatable	activatable	-	-	-	-
Heating type	tube element	tube element	tube element	tube element	IR beamer	IR beamer
Heating power (W)	1700	2900	4000	7000	2800	6400
Temperature (° C)	30–70° regelbar	30–70° regelbar	30–80° regelbar	30–80° regelbar	Leistung regelbar	Leistung regelbar
Operating panel for settings on unit	√	\checkmark	√	√	√	√
Dimensions of modules						
Supporting frame W/D/H (mm)	500/740/800	500/900/800				
Loading/Unloading module W/D/H (mm)	625/563/534	625/773/534				
Movement and Transport Devices						
Oscillation device (charge weight per module kg)	max. 8	max. 8				
Lift-Out (charge weight kg)	max. 8	max. 8				
Robot (charge weight kg)	4 (8)*	4 (8)*				

^{*} Maximum charge weight indicated applies only for secured system or encased system